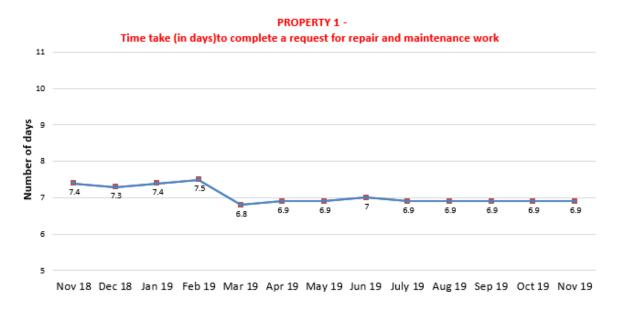
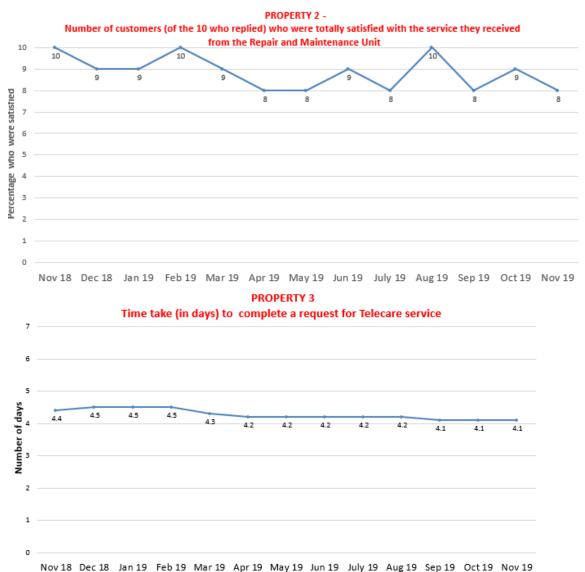
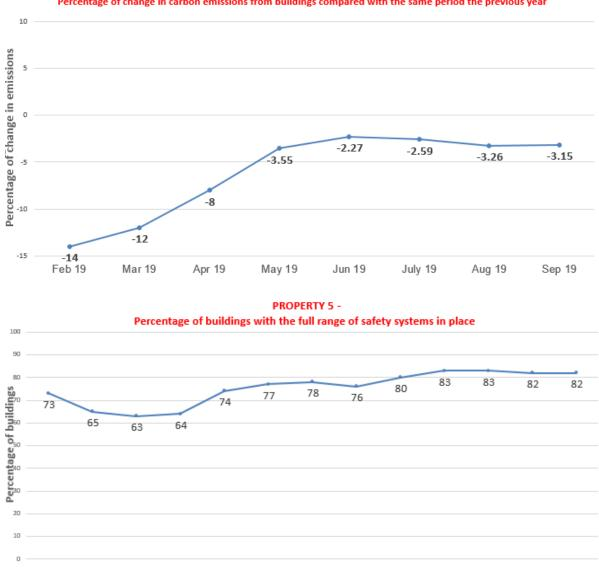
Performance Report of the Cabinet Member for Housing and Property - 28 January 2020

Performance Measures



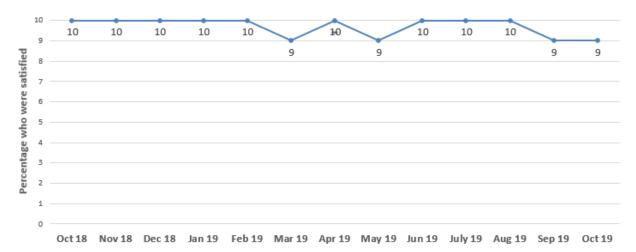


PROPERTY 4 -Percentage of change in carbon emissions from buildings compared with the same period the previous year



Oct 18 Nov 18 Dec 18 Jan 19 Feb 19 Mar 19 Apr 19 May 19 Jun 19 July 19 Aug 19 Sep 19 Oct 19

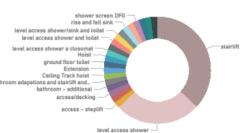
PROPERTY 6 Number of customers (out of the 10 who replied) who were totally satisfied with the service they received from the Pest Control Unit



Appendix 1







Types of adaptations

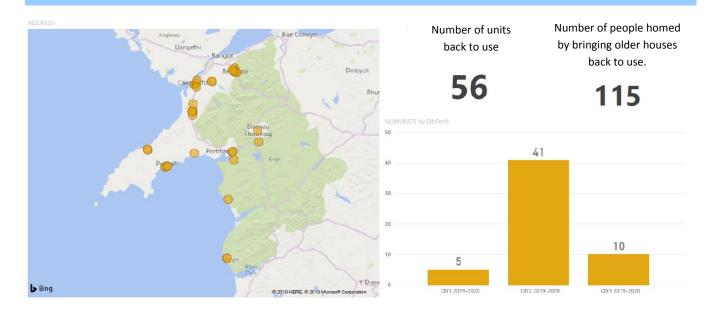




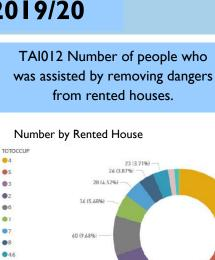
WPNAME Caccess - ste... Caccess to g... Caccess/dec... Cathering Stathmom - ... Cathering Viol 103529



Map showing Empty Homes brought back to use during the period







68 (10.97%)

81 (13.07%)

10 023

.



Location of Rented Houses



Rented

houses

215

620

180 (29.04%)

- 105 (16 94%)